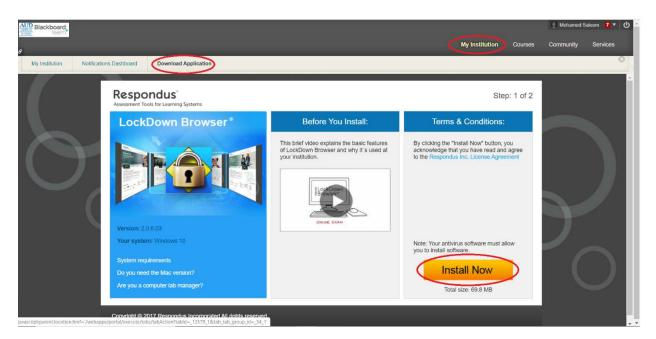
BB Lockdown Browser for Students

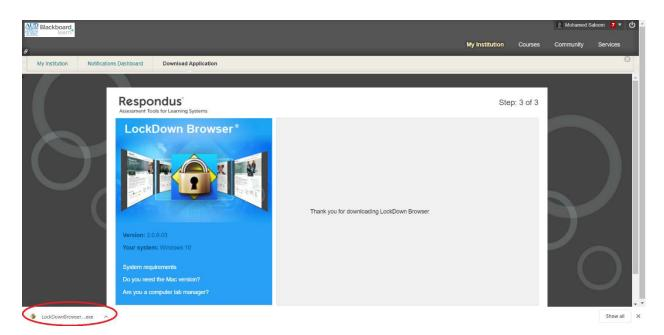
Lockdown Browser application Installation:

Open any browser and open AUD Blackboard web page and login.

Install Lockdown Browser application in the Computer being used to take the test.



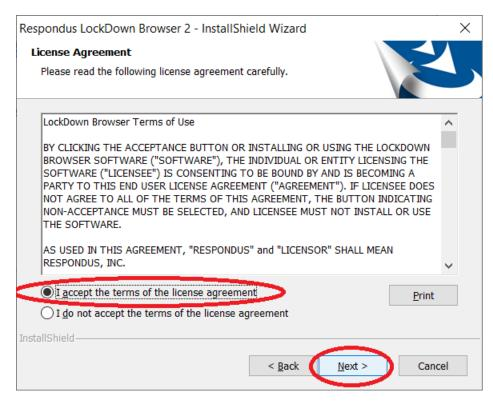
After login, Click My Institution Tab, Click Download Application, Click Install Now



The Installer file will be downloaded. Open the Installer file.

Respondus LockDown Browser 2 - InstallShield Wizard	_		×
Choose Setup Language Select the language for the installation from the choices below.			
English (United States) French (Canadian) German Italian Portuguese (Brazilian) Spanish			
InstallShield <u>Back</u>	<u>N</u> ext >	Car	ncel

Choose Language as English and Click Next



Select I accept the terms of the license agreement and Click Next

Respondus LockDown Brows	er 2 - InstallShield Wizard
	InstallShield Wizard Complete The InstallShield Wizard has successfully installed Respondus LockDown Browser 2. Click Finish to exit the wizard.
	< <u>B</u> ack Finish Cancel

Click Finish

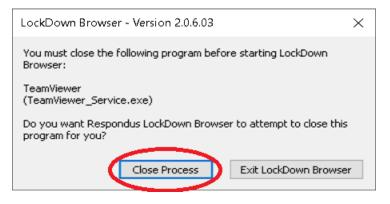
Now the LockDown Browser Application is installed in the Computer being used to take the test.



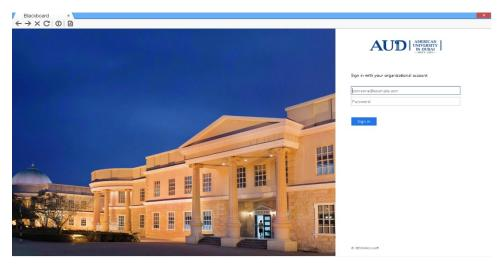
Once LockDown Browser has been installed, students should locate the "LockDown Browser" icon on their device and double-click it. (Windows users can find it on their desktop; Mac users can find it in their Applications folder.)

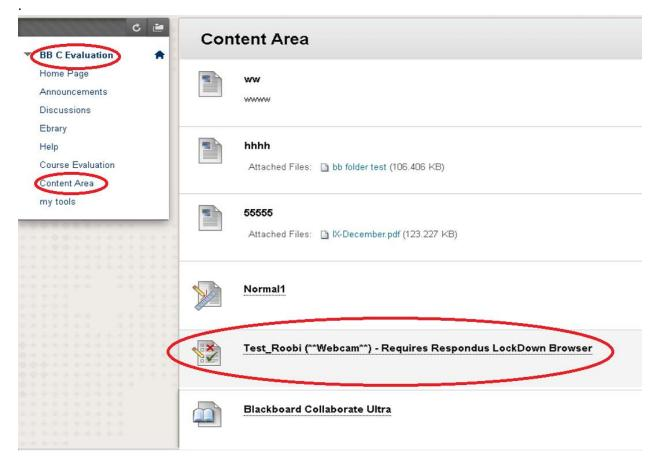
Alternatively, Windows users can go to "Start", locate "All Programs," select "Respondus," and click "Respondus LockDown Browser."

If prompted to close a blocked program (e.g. screen capture, instant messaging), choose **Close Process** when prompted.



At start-up, LockDown Browser will automatically go to the login page for the AUD Blackboard web page. Login using your AUD Blackboard credential.





Choose your **Course Name->Content Area->**Choose the Test/Exam provided by the Professor.

egin: Test_Ro	obi (**Webcam**) - Requires Respondus LockDown Browser	
STRUCTIONS		
Force Completion	This test can be saved and resumed later.	
Multiple Attempts	This test allows multiple attempts.	
Click Begin to start: Test	Roobi (**Webcam**) - Requires Respondus LockDown Browser. Click Cancel to go back.	
Click Begin to start, Clici	Cancel to quit.	Cancel Begin
		٠

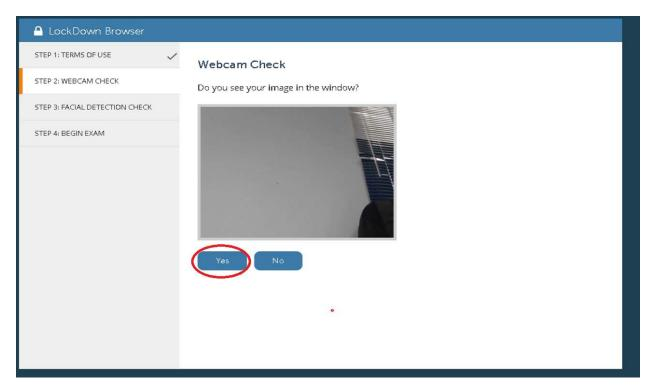
Click Begin to start the Exam

Webcam Check × ← → X C ③ 函		×
	LockDown Browser	
	This exam requires a password. Enter the password provided by your instructor.	
	Continue	

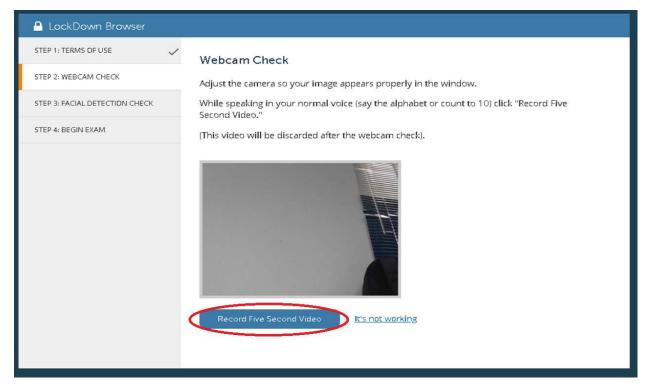
Enter the **Password** If provided and click **Continue**

🔒 LockDown Browser	
STEP 1: TERMS OF USE	Terms of Use
STEP 2: WEBCAM CHECK	Terms of Use
STEP 3: FACIAL DETECTION CHECK	RESPONDUS MONITOR STUDENT TERMS OF USE
STEP 4: BEGIN EXAM	These Terms of Use ("Terms"), which incorporate the <u>Respondus Help Center Terms of Use</u> ("Help Center Terms") included at the end of these Terms, are a nagreement between you and Respondus, Inc. ("Respondus"), and between you and your learning institution or your school ('your Institution').
	regarding your use of Respondus Monitor®. By using Respondus Monitor, you agree to these Terms in full and that you are age 14 or older, or age 16 or older in the EEA.
	Respondus Monitor is a cloud-based service ("Respondus Monitor Services") and software ("Respondus Monitor Software") (also collectively referred to in these Terms as "Respondus Monitor"), that work together to provide an online interactive database of video, audio, and other data captured during student assessment sessions for use in monitoring students.
	The Respondus Help Center is a group of services ("Help Services") provided by Respondus, Inc. that enable users of LockDown Browser and Respondus Monitor to troubleshoot technical issues. The Help Services include, for example, a webcam check, system check, the ability to report an issue to Respondus, and links to a knowledge base and technical support.
	REQUIREMENTS OF YOUR INSTITUTION (e.g., your school)
	As part of an effort to use available sectorologu to improve your learning experience by providing

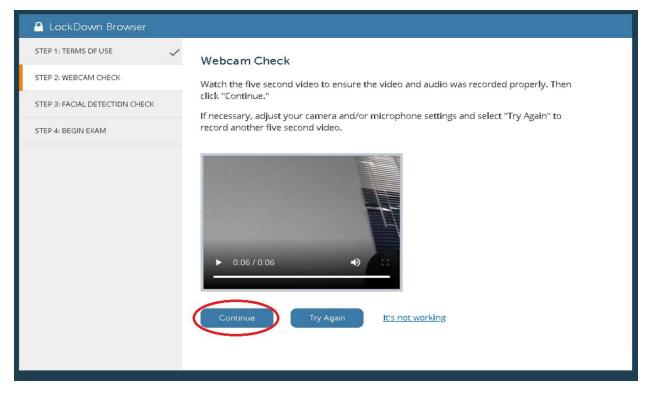
Click Agree



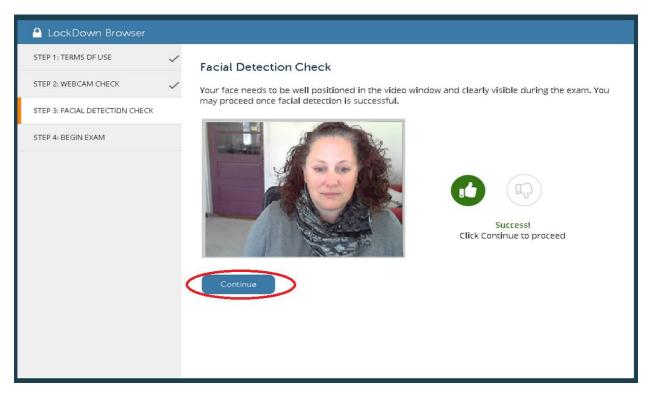
Click Yes



Click Record Five Second Video and wait for 5 seconds to record.



Click Continue



Click Continue if success

🔒 LockDown Browser		
STEP 1: TERMS OF USE	~	Begin Exam
STEP 2: WEBCAM CHECK	~	The exam will now begin. Good luck!
STEP 3: FACIAL DETECTION CHECK	~	Begin Exam
STEP 4: BEGIN EXAM		

Click Begin Exam

X C 0 C	Q Re
OUESTION 1	10 points Saved
1. Who determined the exact speed of light	
🛞 a. a. Albert Einstein	
b. b. Albert Michelson	
💿 c. c. Thomas Edison	
💿 d. d. Guglielmo Marconi	
QUESTION 2	10 points Z Saved
2.what is the capital of UAE	
💿 a.a. Dubai	
🍥 b. b. Sharjah	
🔘 c. c. Ajman	
🛞 d. d.Abu Dhabi	
QUESTION 3	10 points Saved
3.What year was the AUD founded	
a. a. 1995	
🕞 b. b. 1996	
© c. c. 1997	
(a) d. d. 1998	
Click Save and Submit to save and submit. Click Save All Answers to save all answers.	Save All Answers Close Window Save and Submit
	Save and Submit

Answer the questions and save the answers and Click Save and Submit

X C ③ A Question Completion Status:			0
QUESTION 1			10 points Saved
1. Who determined the exact speed of light			
🛞 a. a. Albert Einstein			
b. b. Albert Michelson			
c. c. Thomas Edison			
💿 d. d. Guglielmo Marconi			
QUESTION 2			10 points Saved
2.what is the capital of UAE	Server Message	×	100
🍥 a. a. Dubai			
b. b. Sharjah	Test submission confirmation: Click Cancel to return to the OK to submit assessment.	test. Click	
💿 c. c. Ajman			
💿 d. d.Abu Dhabi		Cancel	
QUESTION 3			10 points Severi
3. What year was the AUD founded			
a. a. 1995			
b. b. 1996			
🕞 c. c. 1997			
🕞 d. d. 1996			
Click Save and Submit to save and submit, Click Save All Ansi	wers to save all answers.		
		Save All Ans	swers Close Window Save and Submit

Click \mathbf{OK} to submit the assessment

CockDown Browser	
Your webcam recording is complete!	
How did LockDown Browser and the webcam work during this session?	
All went smoothly. No issues to report.	
Some minor issues, but nothing too serious.	
Ouch! I had significant problems (describe below).	
Provide feedback to Respondus if you experienced a technical problem with LockDown Browser. Instructors DD NOT see this feedback, so don't comment on the exam content itself.	

Click Submit